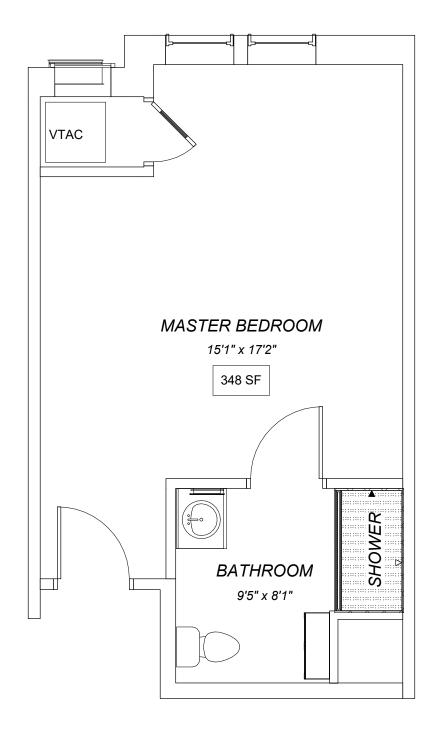
## THE WADDELL

Memory Support Studio · 348 square feet

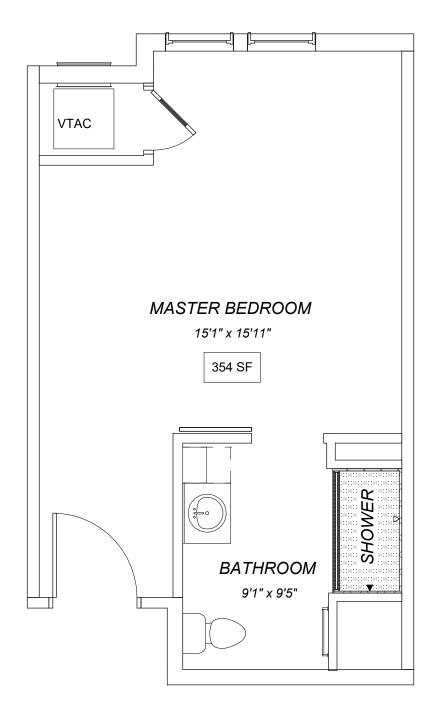




## THE JACKSON

Skilled Nursing Studio · 354 square feet



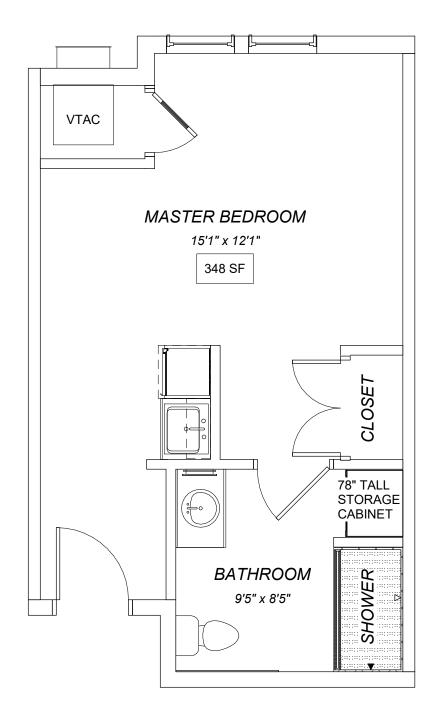


Swift Creek Health Center 221 Brightmore Drive, Cary, NC 984.465.4088 Floor plans pictured are a representation. Actual floor plans may vary slightly.



Studio · 348 square feet





Swift Creek Health Center 221 Brightmore Drive, Cary, NC 984.465.4088 Floor plans pictured are a representation. Actual floor plans may vary slightly.

## THE HAYES

1 bedroom · 1 bath · 574 square feet



